

Basic Blood Bank Testing for the Clinician

Yulia Lin, MD, FRCPC, CTBS

Transfusion Medicine & Tissue Bank, Sunnybrook Health Sciences Centre Dept of Laboratory Medicine & Pathobiology, University of Toronto Transfusion Camp Day 1 Pilot - Rwanda, June 4, 2022





Disclosure

• None

Objectives

- By the end of this session, the attendee will be able to:
 - List the blood bank tests required before blood is available for a patient
 - State how long it takes for this testing to be done
 - Accept uncrossmatched blood when appropriate

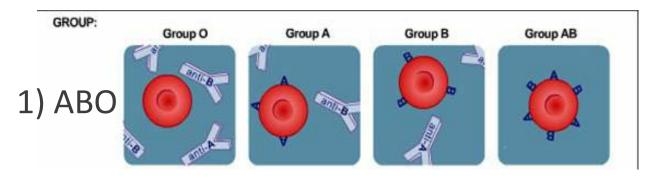
Poll



You are assessing a 70 y.o with a fractured hip on the wait and see OR list. The hemoglobin is 10 g/dL. What blood bank test should you order?

- A. Group
- B. Group & Screen
- C. Direct antiglobulin test
- D. Crossmatch

What does the Group test?



Mexico	61%	27%	9%	2%
Uganda	50%	25%	21%	4%
Canada	46%	42%	9%	3%
Taiwan	44%	26%	24%	6%

Anti-A and Anti-B are naturally occurring (IgM)

https://worldpopulationreview.com/country-rankings/blood-type-by-country.

How is the Group test performed?

• What ABO antigens are on patient's RBCs?

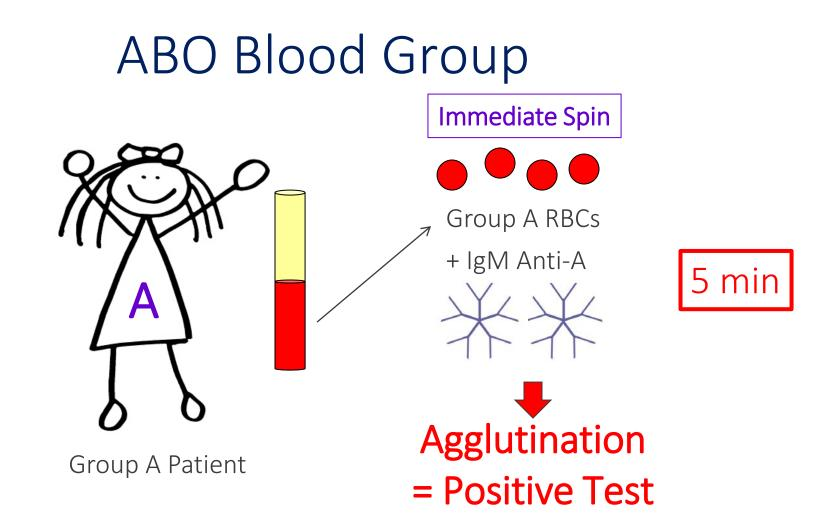


+

• What ABO antibodies does patient have?



Patient plasma



Poll

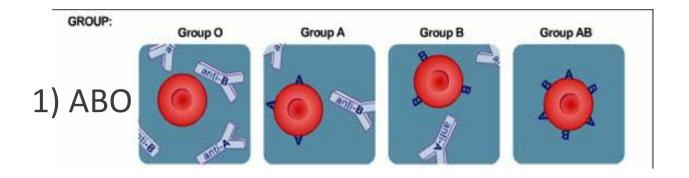
- Which is the universal red cell donor?
- A. Group A
- B. Group B C. Group O D. Group AB

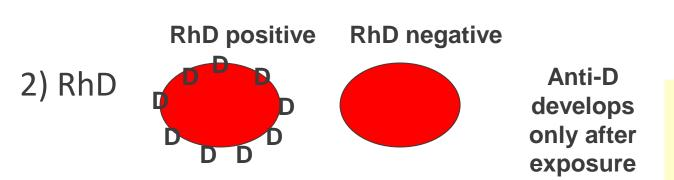
Poll

- Which is the universal plasma donor?
- A. Group A
- B. Group B



What does the Group test?



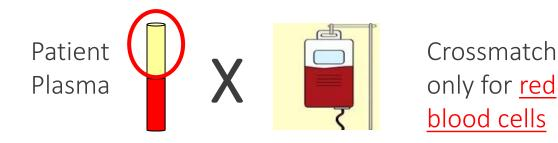






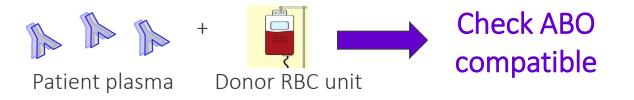
Crossmatch

• Detect compatibility between recipient plasma and donor red cells



Crossmatch

• Immediate spin (~5 minutes)



- Crossmatch may be done ahead of elective surgery
- In Rwanda, if the crossmatch is incompatible, then repeat with other units until compatible

Blood Bank Testing: next level

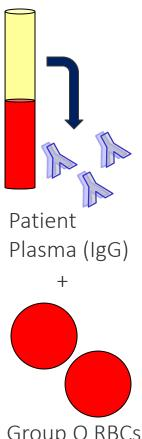


• Antibody Screen: screens for antibodies against non-ABO red blood cell antigens



40+ blood groups 380+ blood group antigens

• Antibodies are developed from previous exposure: pregnancy or prior transfusion



Antibody Screen

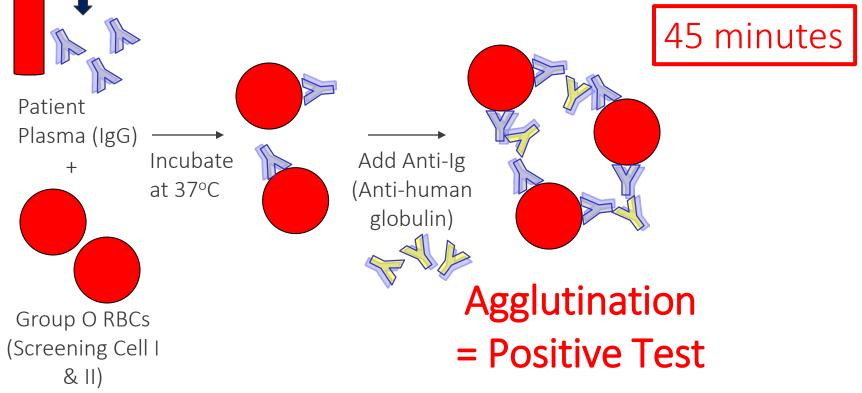
(indirect antiglobulin test – IAT)

Group O RBCs (Screening Cell I & II)

			Rh	-Hr	2 6				Ke	ell	10		Duffer	Alina	FF:24	DDIA	Lauria	rewis	Р		MNS			MNS			Lutheran	
	D	J	Е	С	e	Š	×	k	Kp ^a	Kp ^b	JS ^a	JS ^b	Fya	Fyb	Jk ^a	Jk ^b	Lea	Le ^b	P1	Σ	z	S	S	Lu ^a	Lu ^b	Xg ^a		
1	+	0	0	0	+	0	+	+	0	+	0	+	0	0	0	+	0	0	0	+	+	0	+	0	+	0		
Ш	+	+	+	+	0	0	0	+	0	+	0	+	+	+	+	0	+	+	+	+	0	+	+	0	+	+		

Antibody Screen

(indirect antiglobulin test – IAT)



Antibody Screen Results

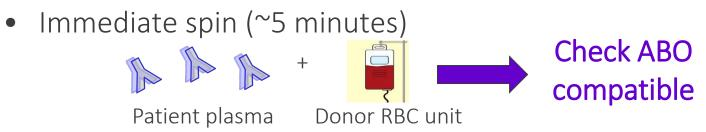
• Antibody screen negative

			Rh	Hr	£ 7				K	ell	**		Dfb.	Alina	111.1	NIGG	landa	rewis	Р		М	NS	Lutheran		Lutheran		37 PEG
	D	J	ш	c	e	Š	×	×	Kp ^a	Kp ^b	JS ^a	JS ^b	Fya	Fyb	Jk ^a	Jk ^b	Lea	Le ^b	P1	Σ	z	S	S	Lu ^a	Lu ^b	Xg ^a	AHG
1	+	0	0	0	+	0	+	+	0	+	0	+	0	0	0	+	0	0	0	+	+	0	+	0	+	0	0
11	+	+	+	+	0	0	0	+	0	+	0	+	+	+	+	0	+	+	+	+	0	+	+	0	+	+	0

Limitation: 97-98% sensitive (2-3% could have antibody against antigen not on antibody screen cells)

Crossmatch

- Screen negative = FAST crossmatch
 - Assume no antibodies: Check ABO compatible



- Electronic crossmatch (~2 minutes)
 - Recipient ABO on 2 occasions and validated computer system to detect compatibility

"2nd sample"

- Most common cause of ABO incompatibility is human error (wrong blood in tube = 1 in 1,600)
- The "2nd sample" confirms the ABO type
 - Historical group or 2nd sample drawn independently
 - DO NOT DRAW 2 TUBES at same time and hold one back to send later! = DANGER
- Electronic positive patient identification (barcode technology)
 ↓errors to 1 in 14,606

Strauss et al. Transfusion 2018; Kaufman et al. Transfusion 2019

Antibody Screen Results

• Antibody screen positive

			Rh-	Hr	2 4				Ke	ell	**		Duffer		PP:A	DDIN		Lewis	Р		М	NS		Lutheran		Sex-linked	37 PEG
	D	J	Е	С	e	Ś	×	×	Kp ^a	Kp ^b	JS ^a	Jsb	Fy ^a	Fy ^b	Jk ^a	Jk ^b	Lea	Leb	P1	Σ	z	S	S	Lu ^a	Lu ^b	Xg ^a	AHG
1	+	0	0	0	+	0	+	+	0	+	0	+	0	0	0	+	0	0	0	+	+	0	+	0	+	0	(
11	+	+	+	+	0	0	0	+	0	+	0	+	+	+	+	0	+	+	+	+	0	+	+	0	+	+	3+



Chance that blood could be delayed because of extra steps to find blood!!

Full Crossmatch

- If antibody screen positive \rightarrow PROBLEM!!
 - 1. Identify antibody (minutes to hours to days)
 - 2. Find antigen negative units (minutes to hours)
 - 3. Full indirect antiglobulin (IAT) crossmatch (45 minutes)

What if you don't have time...

RBC Product	Turn-Around Time	Comments
Crossmatched RBCs	45 minutes for patients without antibodies, up to 3 hours or more for patients with antibodies	Preferred choice, as safest product available

What if you don't have time...

RBC Product	Turn-Around Time	Comments
Uncrossmatched blood	5 minutes	Only in emergencies (when risks of delaying transfusion outweigh risks of acute hemolysis – watch for red urine and hypotension). Also delayed hemolysis
Crossmatched RBCs	45 minutes for patients without antibodies, up to 3 hours or more for patients with antibodies	Preferred choice, as safest product available

Uncrossmatched Blood Group O Pos vs. Group O Neg

- 18M multiple gunshot wounds, hypotensive
- 25F MVC, blunt trauma, hemothorax, free fluid in abdomen
- 58F MVC, blunt trauma, pelvic fracture, hypotensive
- Remember that giving O negative does not address non-ABO antibodies

What does the group test?	
How long dose a group test take?	
How long does a crossmatch take?	
What does the antibody screen test?	
How long does a full crossmatch take?	
If there is a positive antibody screen or incompatible crossmatch, what does this mean for your patient?	

What does the group test?	ABO & RhD
How long dose a group test take?	
How long does a crossmatch take?	
What does the antibody screen test?	
How long does a full crossmatch take?	
If there is a positive antibody screen or incompatible crossmatch, what does this mean for your patient?	

What does the group test?	ABO & RhD
How long dose a group test take?	5 minutes
How long does a crossmatch take?	
What does the antibody screen test?	
How long does a full crossmatch take?	
If there is a positive antibody screen or incompatible crossmatch, what does this mean for your patient?	

What does the group test?	ABO & RhD
How long dose a group test take?	5 minutes
How long does a crossmatch take?	5 minutes
What does the antibody screen test?	
How long does a full crossmatch take?	
If there is a positive antibody screen or incompatible crossmatch, what does this mean for your patient?	

What does the group test?	ABO & RhD
How long dose a group test take?	5 minutes
How long does a crossmatch take?	5 minutes
What does the antibody screen test?	Antibodies against non-ABO antigens
How long does a full crossmatch take?	
If there is a positive antibody screen or incompatible crossmatch, what does this mean for your patient?	

What does the group test?	ABO & RhD
How long dose a group test take?	5 minutes
How long does a crossmatch take?	5 minutes
What does the antibody screen test?	Antibodies against non-ABO antigens
How long does a full crossmatch take?	45 minutes
If there is a positive antibody screen or incompatible crossmatch, what does this mean for your patient?	

What does the group test?	ABO & RhD
How long dose a group test take?	5 minutes
How long does a crossmatch take?	5 minutes
What does the antibody screen test?	Antibodies against non-ABO antigens
How long does a full crossmatch take?	45 minutes
If there is a positive antibody screen or incompatible crossmatch, what does this mean for your patient?	There may be a delay in blood availability